

How to use social media in campaigning


- Be strategic
 - Why do you want to use social media?
 - Time of day to post
 - Rota for multiple users
 - Tone of posts
- Interact
- Respond where possible
- Types of comments to respond to
- Pay attention to details
 - Take time to create posts
 - Make sue they are accurate
 - Over-saturation
- Going 'viral'
- Photos, videos



Culture jamming



Memes







Facebook

News Feed

- Home
- Posts from others

Pages

- A website within facebook
- Crucial info about your campaign
- Share content, events, receive messages, etc

Causes

- For organising around specific action
- Temporary

Groups


Like a discussion forum

Events

- Organise around a point in time
- Public, private, invite only
- Monitor numbers coming

Insights

- Statistics
- Constructing posts









Group activity

Structuring the content of your posts

- Split into pairs
- 2) Write a Facebook post about one of the topics

Remember to:

- Briefly explain what the post is about
- Briefly explain the content
- Include a call to action



Twitter

Your profile

- Personal vs group accounts
- Name & bio: should be clear who you are & what you do
- Good image

Getting followers

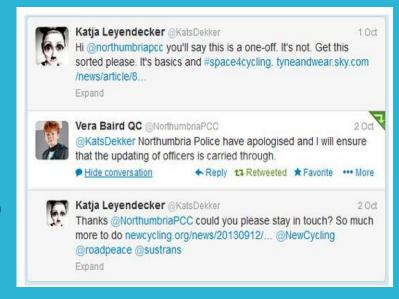
- Follow others, follow followers
- Tweet & share interesting and relevant content
- Engage in conversations
- Favourite tweets
- Tweet from own handle rather than retweet

Campaign goals

- Tweet directly to people
- Increase interaction (ask questions, show emotions)

What and when to post

- Interesting and relevant content
- Hashtags
- Shorten links
- Abbreviations
- Tweet in meetings, at events
- Tweet only when have something to say
- Find out the best time to tweet





Group activity

Write a tweet about one of the scenarios

Remember

- You only have 140 characters, including spaces
- Use #hashtags, *emotions*, links, abbrevs.



QUESTIONS??

